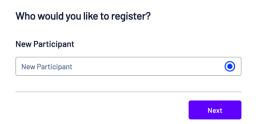
GUIDE TO REGISTRATION FOR PANNAHOUSE INVITATIONALS:

- 1) Click Register Now on the event-page: worldpannachamps24.events.mygameday.app
- 2) Click "Continue as Guest"
- 3) Add your name and email. Important that you have a correct email if you want your receipt for registration
- 4) Mark "New Participant" and then click "next"



5) Put name, birthdate, email and mobile number. Birthdate its important to click the right year also (change 2024) because if you don't do it you will not get the right tournaments to sign up for

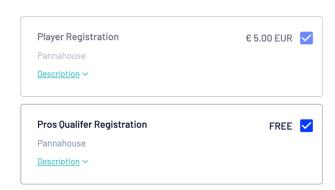


6) Choose male or female (CHOOSE ONLY ONE). Also important for the right tournmanets to show up

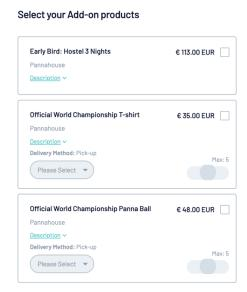


7) Player registration is mandatory and costs 5€. From there it is IMPORTANT you click the tournaments you want to compete in. Some people will have multiple options (for example females between 13-15 can play in both youth competition and female competition).

Select your event products



8) You can add hostel options, t-shirts and balls. You can also just click next without choosing anything.



9) Now is your choice for how you will be represented in the tournament. Choose the country you will represent and the name you want to be represented by.

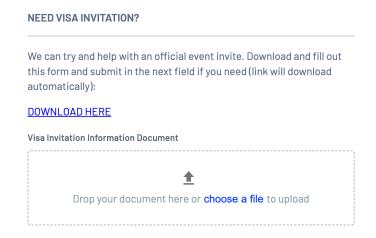
Also, if you want to be tagged in pictures add your Instagram account.



9b) If you are youth player, you need to fill out contact detail for contact person

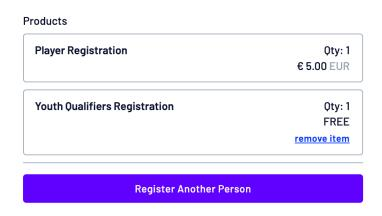


10) You also have possibility to get a visa invitation letter. Please upload the document as described if you need this:

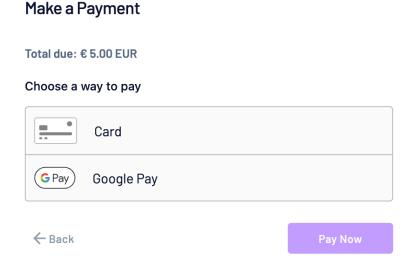


11) Now you are ALMOST DONE and can proceed to the payment for the registration. If you are registering with friends, you can click "register another person", to keep

it more simple and pay together:



11b) Choose to pay with Google Pay or with Card.



12) Success you are now registered! IF YOU HAVE ANY PROBLEMS WITH PAYMENT,
PLEASE CONTACT US AND WE WILL MAKE SURE TO HELP US OUT. WRITE TO
@PANNAHOUSEINVITATIONALS ON INSTAGRAM FOR FASTEST HELP